


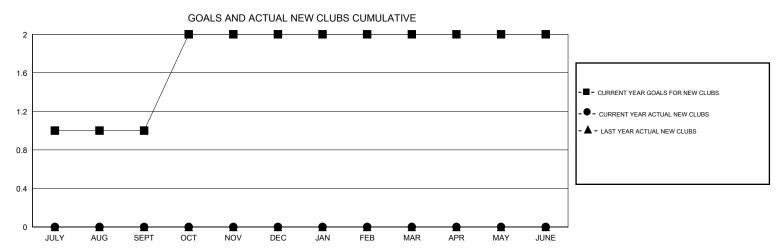
MONTHLY MEMBERSHIP PROGRESS REPORT

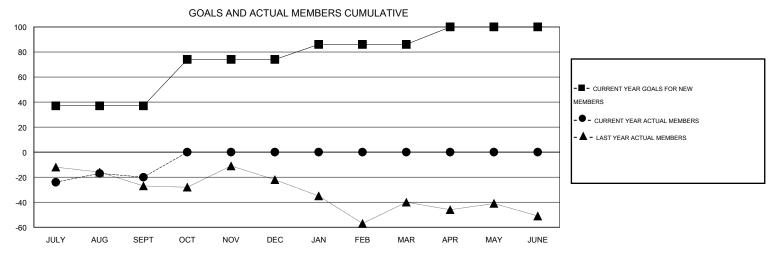
District 30 M

Results as of: 9/30/2016

GMT: HARVEY WHITLEY LOCATION MISSISSIPPI GMT CA 1







DROPPED CLUBS: 0		12 CLUBS OF 54 ADDED 1 OR MORE NEW MEMBERS	GENDER DISTRIBUTION MALE 828 (74.26%)		
DROPPED MEMBERS			FEMALE	287 (25.74%)	
DECEASED	5	CLICK HERE FOR HEALTH			400
CLUB CANCELLED	0	ASSESSMENT DATA	FAMILY UNIT MEMBERS		192
OTHER	40		HEAD OF HOUSEHOLD		95
TOTAL	45		NON-HEAD OF HOUSEHOLD		97